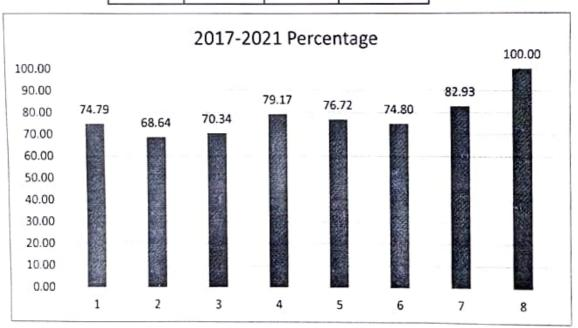




DEPARTMENT OF CIVIL ENGINEERING STUDENT PROGRESSION REPORT BATCH: 2017-2021

2017.2021			
2017-2021			
	No of	No of	
	Students	Students	
Semester	Appeared	Passed	Percentage
1	119	89	74.79
2	118	81	68.64
3	145	102	70.34
4	144	114	79.17
5	116	89	76.72
6	123	92	74.80
7	123	102	82.93
8	124	124	100.00



COORDINATOR

HODEN



GMR Institute of Technology An Autonomous Institute Affiliated to JNTUK, Kakinada



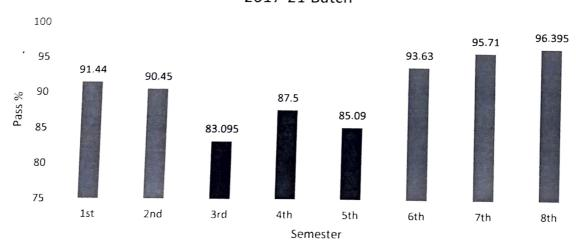
GMR INSTITUTE OF TECHNOLOGY, RAJAM

DEPARTMENT OF EELECTRICAL AND ELECTRONICS ENGINEERING

DETAILS OF PROGRESSIN OF STUDENTS FROM 1st TO 8th SEMISTRES for 2020-21 batch

AY	SEMESTER	PASS %
	1st 2nd	91.44
	2nd	90.45
	3rd	83.095
20 20 - 2 1	4th	87.5
2020-21	5th	85.09
	6th	93.63
	7th	95.71
	8th	96.395

2017-21 Batch



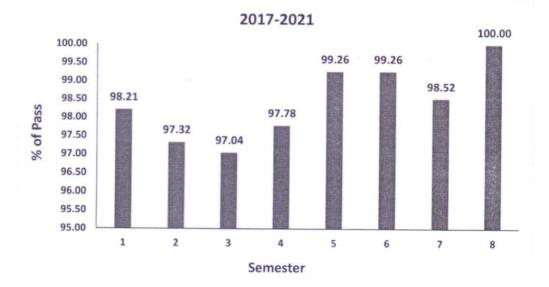
Coordinator

HOD-EEE

\$268 Magan, SAJAW-532 127

GMR INSTITUTE OF TECHNOLOGY, RAJAM DEPARTMENT OF MECHANICAL ENGINEERING

Semester	No.of students Appeared	No.of students Passed	Percentage of Pass
1	112	110	98.21
2	112	109	97.32
3	135	131	97.04
4	135	132	97.78
5	135	134	99.26
6	135	134	99.26
7	135	133	98.52
8	135	135	100.00

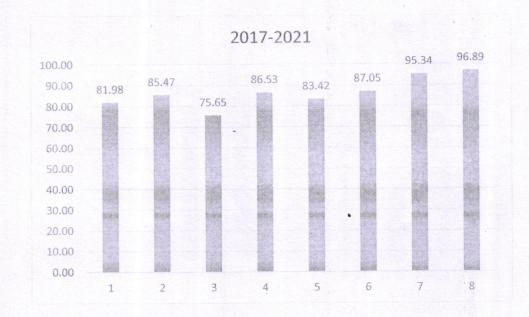


Head
Dept. of Mechanical Engineering
GMR Institute of Technology
RAJAM - 532 127, A.P

GMR Institute of Technology Department of ECE Details of Progression of Students

2017-21 Batch:

Semester	No of students Appeared	No of students Passed	Percentage of pass
1	172	141	81.98
2	172	147	85.47
3	193	146	75.65
4	193	167	86.53
5	193	161	83.42
6	193	168	87.05
7	193	184	95.34
8	193	187	96.89



HEAD
DEPARTMENT OF E.C.E.
A.M. R. INSTITUTE OF TECHNOLOGY
G.M.R. WAGAR, RAJAM - 832 127

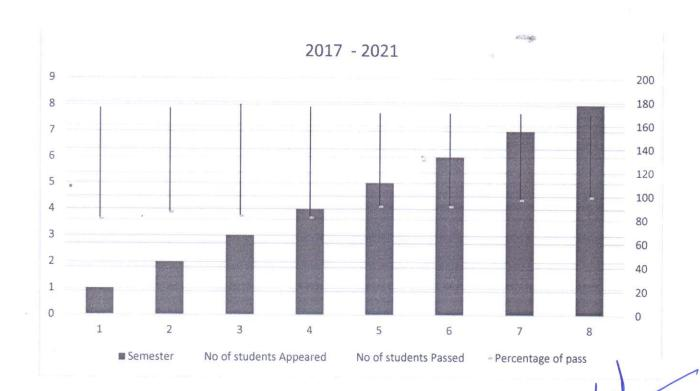
MEAD
DEPARTMENT OF E. C. E.,
M. R. INSTITUTE OF TECHNOLOGY
G.M. R. NAGAR, RAJAM - 532 127

GMR INSTITUTE OF TECHNOLOGY – RAJAM DEPARTMENT OF COMPUTER SCIENCE AND ENGINEERING

DETAILS OF PROGRESSION OF STUDENTS

2017 - 2021 Batch:

Semester	No of students Appeared	No of students Passed	Percentage of pass
1	175	141	80.57
2	175	151	86.29
3	178	148	83.15
4	176	144	81.82
5	171	156	91.23
6	171	156	91.23
7	171	166	97.08
8	170	169	99.41

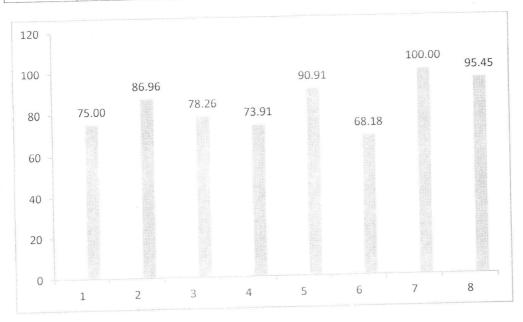


OEPT. OF COMP. SC. & ENGL GMRIT, RAJAM-532 127

GMR Institute of Technology Department of CHEM Details of Progression of Students

2017-21 Batch:

Semester	No of students Appeared	No of students Passed	Percentage of pass
1	24	18	75.00
2	23	20	86.96
3	23	18	78.26
	23	17	73.91
5	22	20	90.91
6	22	15	68.18
7	22	22	100.00
8	22	21	95.45



yerend

CHEMICAL ENGINEERING
GMRIT, RAJAM.

GMR Institute of Technology





DEPARTMENT OF INFORMATION TECHNOLOGY DETAILS OF PROGRESSION OF STUDENTS 2017-21 Batch

Semester	No of students Appeared	No of students Passed	Percentage of pass
1	56	43	76.79
2	54	42	77.78
3	53	46	86.79
4	54	44	81.48
5	51	43 .	84.31
6	51	41	80.39
7	51	51	100.00
8	51	51	100.00

